

FEATURES

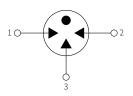
| Size Design 8.0*8.0*10.0mm | High Current Handling Capability 20,000A @ 8/20 μs

Low Capacitance and Insertion Loss

| Quick Response and Long Service Life

| Moisture sensitivity level:Level 1





Schematic Symbol

APPLICATION INFORMATION

l Communication equipment.

| Repeaters, Modems

| Telephone Interface,Line cards.

Data communication equipment.

AGENCY APPROVALS

Icon	Solderability	
RoHS	Compliance with 2011/65/EU	
HF	Compliance with IEC61249-2-21:2003	
Pb	Mean lead free	
IR.	UL Certificated E505857	

PRODUCT CHARACTERISTICS

Lead Material	Body Material	Terminal Finish
Copper or Fe-Ni alloy	Ceramics	100% Matte-Tin Plated



ELECTRICAL PARAMETER

Parameter	Symbol	Rating	Unit
DC Spark-over Voltage 1)	100V/s	.00V/s 184-276	
Impulse Spark-over Voltage	At 1kV/μs	for 99 % of measured values ≤750	V
impuise Spark-over voltage	At 1kV/μs	Typical values of distribution ≤700	
Discharge Current (8/20us) 2)	10 times	20	
AC Discharge Current	50Hz, 1S	20	А
Minimum Insulation Resistance	Test Voltage DC=100V	1	GΩ
Max. Capacitance 1MHz	V _{DC} =0.5V	2.0	pF
Operating and Storage Temperature		-40~125	°C

¹⁾ In ionized mode

ENVIRONMENTAL RELIABILITY CHARACTERISTICS

Testing items	ms Technical standards	
High Temperature Storage Test	Temperature: 85°C; Time:2H	
Low Temperature Storage Test	Temperature: -40°C; Time:2H	
Vibration	Frequency: 10-500Hz; Amplitude: 0.15mm; Time: 45min	
Resistance of soldering heat	ance of soldering heat Temperature: 260°C; Time of dip soldering:10s,1time	

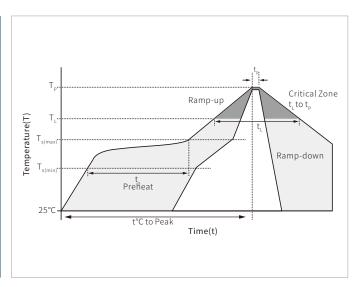
NOTE: Up-screen program can be specified by customer's request via contacting Semiware service

²⁾ Terms and waveforms in accordance with ITU-T Rec. K. 12; IIEC 61643-311

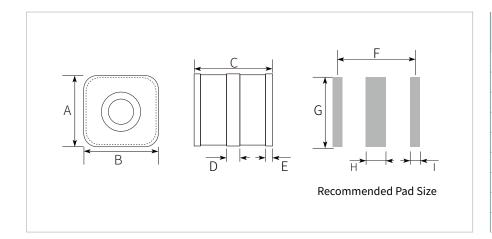


REFLOW PROFILE

Reflow Condition		Lead-free assembly	
	Temperature Min	150°C	
Pre Heat	Temperature Max	200°C	
	Time(min to max)	60~180 secs	
Average ramp up rate (Liquidus) Temp (T_L) to peak		3°C/second max	
$T_s(max)$ to T_L - Ramp-up Rate			
Reflow	Temperature (T _∟) (Liquidus)	217°C	
Kellow	$Time(min\ to\ max)(t_s)$	60~150 seconds	
Peak Temperature (T _P)		260 °C	
Time within 5°C of actual peak Temperature (tp)		20~40 seconds	
Ramp-down Rate		6°C/second max	
Time 25°C to peak Temperature (T,)		8 minutes max.	
Do not exceed		260°C	



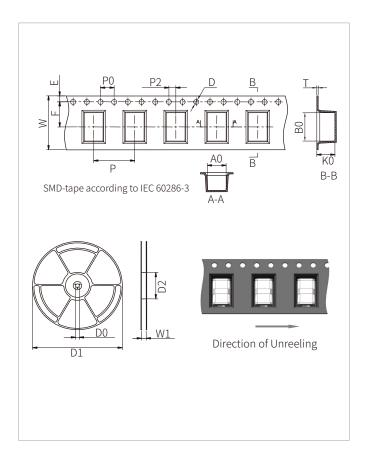
PRODUCT DIMENSIONS



Ref.	Outline Dimensions	
Kei.	Millimeters	
А	8.0±0.5	
В	8.0±0.5	
С	10±0.5	
D	1.5±0.2	
E	0.5±0.1	
F	10.0	
G	8.0	
Н	3.0	
I	1.5	



TAPE AND REEL SPECIFICATION



Ref.	Dimensions		
Ket.	Millimeters	Inches	
W	16±0.3	0.630±0.012	
A0	5.4±0.1	0.213±0.004	
В0	8.4±0.1	0.331±0.004	
K0	5.3±0.1	0.209±0.004	
Р	12±0.1	0.472±0.004	
F	7.5±0.1	0.295±0.004	
E	1.75±0.1	0.069±0.004	
D	1.5+0.1/-0.0	0.059+0.004/-0.0	
P0	4±0.1	0.157±0.004	
P2	2±0.1	0.079±0.004	
Т	0.4±0.1	0.016±0.004	
D0	13.3±0.15	0.524±0.006	
D1	330±2	12.992±0.079	
D2	100+1/-2	3.937+0.039/-0.079	
W1	16.5±0.4	0.65±0.016	

ORDERING INFORMATION

Part Number	Size	QTY/Reel	Reel Size
G3R08B230C	8.0*8.0*10.0mm	1000PCS	13 "



To find your local partner within Semiwell's website : www.semiwell.com.cn \bigcirc 2023 Semiwell Microelectronics Co.,Ltd.

The content of this document has been carefully checked and understood. However, neither Semiwell nor its subsidiaries assume any liability whatsoever for any errors or inaccuracies of this document and theconsequences thereof. Published specifications are subject to change without notice. Product suitability for any area of application must ultimately be determined by the customer. In all cases, products must never be operated outside their published specifications. Semiwell does not guarantee the availability of all published products. This disclaimer shall be governed by substantive Chinese law and resulting disputes shall be settled by the courts at the place of business of Semiwell. Latest publications and a complete disclaimer can be downloaded from the Semiwell website. All trademarks recognized.

Product Datasheet 5/5 Http://semiwell.com.cn